

# LBH-1790 Series

Computer-controlled, High-speed, Lockstitch Buttonholing Machine



# LBH-1790 Series

The thread tension and main drive mechanisms are electronically controlled.

# LBH-1790 The machine offers increased flexibility. It achieves the highest productivity and seam quality.

## The machine is provided as standard with as many as 30 stitch patterns for buttonholing.

It is able to store 99 different patterns in its memory, which can be selected as desired from the operation panel.

		House Marie Commission of the	All the control works.	Second Commission (Second Commission Commiss	Secretarion de la company de l			Ammonomes.	INTERNATIONAL PROPERTY OF THE
①Square	②Round	③Radial square	4 Radial	⑤Radial straight bartacking	6 Radial taper bartacking	⑦Eyelet square	8 Eyelet radial	9 Eyelet straight bartacking	①Eyelet taper bartacking
Wolfer Manuel Miles	Mara source sources	Toxzesonescences	A CAMBADO DO PORTA MADA SE A CAMBADO DE PORTA DE	and presentation of the second	Common of the control		A STANDARD CONTRACTOR OF THE STANDARD CONTRACTOR		e de salos socios escolos escolos estas estas escolos estas escolos estas estas escolos estas estas estas esta Estas estas escolos estas e
① Semilunar	<sup>12</sup> Round square	①Semilunar square	14 Semilunar straight bartacking	15Semilunar taper bartacking	16Eyelet semilunar	①Eyelet round	18 Square radial	19Square semilunar	20Square round
		Charles and a second of the se	A the second consistency of the second secon	AVENTOROROROROROROROROROROROROROROROROROROR	and several contraction to the following of the following		omosmaniana andros		Parviolenteración Lineatopolyphysica
② Square straight bartacking	②Square taper bartacking	23Radial semilunar	24Radial round	25Semilunar radial	26Semilunar round	② Bartacking	28Bartacking, right cut	29Bartacking, left cut	30Bartacking, center cut

#### **OPERATION PANEL (You can choose operation panel.)**

#### STANDARD PANEL

- All kinds of data can be entered on or selected from the operation panel.
- Various data, such as pattern numbers and stitch shapes are indicated on the LCD section with easy-to-understand pictographs.



#### **IP-420A**

- The IP-420 touch panel offers market-proven ease of operation. It is provided with a wide screen and programmable functions.
- Data can be input/edited while visually checking the needle movement.
- The color LCD unit displays sewing data such as stitch shape, needle thread tension, enlargement/reduction ratio, sewing speed and the number of stitches at a
- The memory storage capability of the main body of the sewing machine has



been dramatically enhanced. Now the USB-ready main body of the sewing machine uses many different kinds of media. In addition to the CompactFlash card, the main body of the sewing machine is provided as standard with a USB connector. Now, data can be input/output to/from various kinds of media (FD (floppy disks), SM (SmartMedia), CF (CompactFlash), SD (Secure Digital Card) etc.) by means of a USB thumb device and a card reader.




\*IP-420A should be ordered as a part. [IP-420A:40105585]

# The machine eliminates oil stains on the sewing product.

- Thanks to our advanced dry-head technology, no lubrication is required except for the hook section. This eliminates oil stains on the sewing product.
- The machine can be completely changed into a dry-head machine by replacing the hook with an optional non-lubricated hook.
   (In this case, the maximum sewing speed will be 3,300rpm.)




• Only a minute-quantity of clean oil is fed to the hook section from the oil tank.



#### JUKI's unique active tension (Electronic thread tension control system).

- Needle thread tension for sewing parallel and bartacking sections of buttonholes can be separately controlled through the operation panel and stored in memory according to various sewing conditions (e.g., type of thread, type of material and sewing speed).
- The machine is able to change the needle thread tensions at the parallel and bartacking sections of the buttonhole, to produce a beautiful buttonhole shape. This capability helps greatly in preventing thread breakage.
- Needle thread tension is activated at the beginning and end of sewing. This prevents unthreading of the needle thread, and thread fraying that is likely to occur at the beginning of sewing.
- Thread tension for basting stitching can be specified separately.





## Frame shape offers improved operability.

- The hollowed type frame promises efficient sewing of vertical buttonholes.
   The machine can be operated with its head positioned horizontally.
- The distance from the machine arm to the needle has been lengthened and the left side section of the needle entry has been reduced by a large margin.
   This helps in the smooth placement of the sewing product on the machine, thereby ensuring improved workability.
- The sewing product can further be placed on the machine easily by installing the auxiliary table (standard accessory).
   In addition, the needle entry is located in the center of the bed, promising easier positioning of the sewing product.







#### Basting stitch mechanism is effective for the production of beautiful buttonholes.

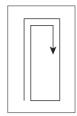
The basting stitch is effective on elastic materials such as knits.
 Basting stitch: Since the needle thread is tucked in without fail, it will never jut out of the buttonhole seams.
 Basting stitch can be sewn by nine rounds.



Without basting stitch



With basting stitch

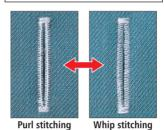


Basting stitch


(The state in which the material is stretched in the lengthwise direction after buttonholing)

#### Sewing settings can be easily changed.

Purl stitching ↔ Whip stitching



(For a changeover between purl stitch and whip stitch, threading of bobbin, as well as the bobbin thread tension need to be changed.) Single stitching ↔ Double stitching



State of first- Finished state of round stitch double stitching

- For double stitching, the bartacking section is skipped and only the parallel sections are sewn twice. This prevents any excessively tight finishes in the bartacking section of the buttonhole.
- First- and second-round stitches can be sewn using different stitch widths.

# Shorter length of bobbin thread remaining on the material.

- The new model of the bobbin thread trimming mechanism cuts the bobbin thread so that it leaves a shorter length of thread on the material.
   Furthermore, the machine produces bartacks at the end of sewing, thereby preventing finished seams from coming undone.
- With the soft-start function, the number of stitches, as well as the sewing speed at the start of sewing can be specified, thereby preventing the needle thread from slipping off from the needle eyelet. (From the first to the fifth stitches, the sewing speed can be specified on a stitch-by-stitch basis.)

# The machine is equipped with a multiple knife-dropping function.

- Thanks to the multiple knife-dropping function, it is no longer required that the knife be changed at the time the buttonhole size is changed. The number of knife dropping times can be automatically set according to the buttonholing size in cases where the buttonhole size is frequently changed for small-lot productions or during the cycle sewing of buttonholes that are different in size.
- The double-acting solenoid type knife mechanism is free from the faulty dropping/returning of the knife. In addition, the knife pressure can be changed according to the material to be sewn.
- The knife supports sewing lengths of 41mm at the maximum. In addition, knife mechanisms for 70mm and 120mm are optionally available.
  Since the LBH-1795 is provided as standard with the 120 mm presser, it is capable of sewing 12-mm long buttonholes. The LBH-1795 is capable of sewing long buttonholes such as belt holes in car seats. In addition, it is applicable to the sewing of buttonholes in men's shirts (continuous sewing of two buttonholes and the use of two units of sewing machines), etc.



120mm buttonhole



LBH-1795S

## Cycle sewing and continuous sewing.

#### Cycle sewing

• Twenty different programs can be registered, and as many as 15 different patterns can be stored in one program.

#### Continuous sewing

 The machine is able to continuously sew two or more different patterns without requiring the work clamp foot to be lifted. As may as 20 programs can be registered, and six different patterns can be stored in one program. (Related parts need to be exchanged for optional ones.)

# Easy threading.

 The needle bar can be shifted to the rightmost end position with the work clamp foot lowered.
 This facilitates threading of the machine head.



Position of the needle bar during sewing

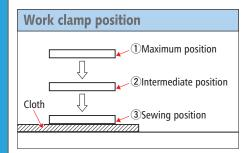
The needle bar can be shifted to the right at the time of threading


#### Many functions of the pedal.

- The machine is provided as standard with a newly-developed auto-lifter driven by a stepping motor. This helps reduce the operator's fatigue. This helps reduce operator fatigue. As for the pedal, one-pedal and two-pedal models can both be changed over and the intermediate stop, which facilitates positioning of the sewing product, can be specified.
- The work clamp foot lift can be set as desired.
   The reverse-rotation needle-up function offers a maximum work clamp foot lift of 17mm.

#### Explanation of pedal motion

	Pedal type							
Pedal motion	2-pedal	1-pedal	1-pedal					
		(without intermediate position)	(with intermediate position)					
Initial position	②Intermediate position	①Maximum position	①Maximum position					
Setting of sewing product	Presser goes up as high as the pedal toe down amount of the left side pedal. Presser comes down when the left side pedal is depressed.  →③Sewing position	The first step of the right side pedal → ③Sewing position	The first step of the right side pedal  → ②Intermediate position  ↓ The second step of the right side pedal  → ③Sewing position					
Start of sewing	The right side pedal is depressed.	The second step of the right side pedal	The third step of the right side pedal					
End of sewing	②Presser automatically goes up to intermediate position.	①Presser automatically goes up to maximum position.	①Presser automatically goes up to maximum position.					






# Major drive mechanism is electronically controlled.

 An electronic control feature has been adopted for the material feed mechanism, needle rocking mechanism, needle thread trimming mechanism, bobbin thread trimming mechanism, cloth cutting knife mechanism and presser bar lifting mechanism. In addition, mechanisms such as V-belts, stop-motion mechanisms and cams have been substantially reduced to ensure operation with lower vibration and noise.

- A direct-driven system that directly connects the compact AC servomotor to the main shaft has been adopted.
- All adjustment values are entered as data. They can be set or stored in the memory on the operation panel.





# Options

### ● Cloth cutting knife, Work clamp

	Cloth cutting knife	j		Work clamp			-	В			Work clamp foot				
Knife size	Mark O Mark O Mark		LDU 47005 (standard	For stitch width 5mm  For stitch width 6mm											
	Part No.		Mark	(Length of o	Part	LBH-1792K (for knit No. h cutting knife) > (A×B)	S)	Part No. (Length of cloth cutting knife) (A×B)		Part No. (Length of cloth cutting knife) <type> (A×B)</type>	Part No. < Type >	1790 S	1792 K	Part No.	1795 S
6.4mm (1/4")	B2702-047-F00		F												
9.5mm (3/8")	B2702-047-K00-A	Δ	K		- 1 - 1	D1508-771-KA0-A (6.4~19.1mm)					D1511-771-KA0-A	©			
11.1mm (7/16")	B2702-047-I00		1	B1552-781-000-A											
12.7mm (1/2")	B2702-047-L00-A	0	L				1								
14.3mm (9/16")	B2702-047-V00		٧	(6.4~19.1mm) <1> (4×25mm)		<1> (4×25mm)					<1>				
15.9mm (5/8")	B2702-047-M00-A	Δ	М												
17.5mm (11/16")	B2702-047-A00		Α					40008658		145-24409 (6.4~31.8mm)				40000545	
19.1mm (3/4")	B2702-047-N00		N					(5×120mm)		<3> (6×41mm)				40008646	
22.2mm (7/8")	B2702-047-P00		Р	B1552-782-000		D1508-772-K00				(57 (67 (111111))	D1511-772-KA0				
25.4mm (1")	B2702-047-Q00-A	Δ	Q	(6.4~25.4mm) △ <2> (5×35mm) △		△ (6.4~25.4mm) ○ <2> (5×35mm)				<2>					
31.8mm (1-1/4")	B2702-047-S00-A		S	B1552-783-000 (6.4~31.8mm) <3> (5×41mm)		D1508-773K00 (6.4~31.8mm) <3> (5×41mm)					D1511-773-KA0 <3> SS-6060210-SP (2 pcs.)				

©Factory installed on machine

△Supplied as an accessory (For LBH-1790S)

#### Throat plate

- Illians place								
For needle throwing width	Part No. (Marking: A×B)							
	Standard (S)	For Knits (K)						
5mm	400-04350 (S5: 1.4×6.2mm) 🔘		400-04352 (1.2×6.2mm)					
6mm	400-04351 (S6: 1.4×7.4mm)		400-04353 (1.2×7.4mm)	0				

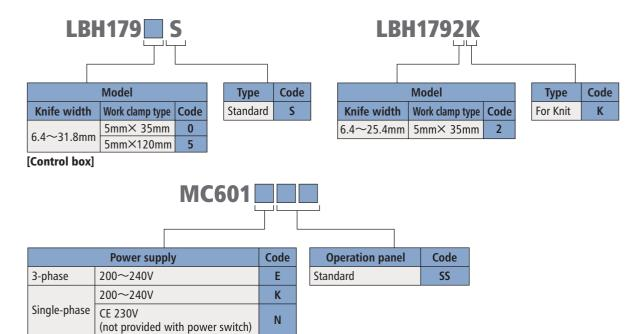
©Factory installed on machine

Designation	Part No.	Description		Fe	eature	
	400-06345	RP hook (asm.)		By the installation of non-lubricated hook, the		
Non-lubricated hook	400-06349	RP bobbin case	machine is changed to be a fully dry-head			
Non-lubricated flook	137-29660	Hook sleeve (asm.)		machine. (In this case, the maximum sewing speed will be 3,300rpm.)		
	SS-8660612-TP (4 pcs.)	Screws				
	400-06340	Work clamp arm spacer				
	SM-6040450-TP (3 pcs.)	Screws				
	145-23252	Work clamp foot 70 (asm.)		Exclusive to 70mm		
	145-23401	Work clamp 70		Exclusive to 70111111		
	145-23708	Urethane work clamp 70	Selectable		The work clamp is	
	145-24102	Flat work clamp 70			applicable to the	
Work clamp	400-08646	Work clamp foot 120 (asm.)		Exclusive to 120mm	sewing length of 70mm or 120mm. With this	
(For sewing length of 70 mm, 120mm)	400-08658	Work clamp 120		LACIUSIVE to 12011111	work clamp, holing of belt holes in child seat	
	400-06335	Work clamp arm 120				
	400-06339	Cloth feeding plate 120			is possible.	
	400-06341	Close cam 120		Common to 70 mm		
	400-06342	Lifting plate 120		and 120 mm		
	SM-6050800-SP (2 pcs.)	Screws				
	SS-6060210-SP (2 pcs.)	Screws				
	G5001-198-0A0-A	Electric bobbin winder (asm.)				
Electric bobbin winder	400-05405	Power cord (asm.)		It is a dayies for winding habbin congretaly		
Electric bobbili willder	400-53150	Tension controller (asm.)		It is a device for winding bobbin separately.		
	SK-3452001-SE	Wood screws				
2-pedal unit for standing work	GPK-510010B0	Pedal switch (asm.)				
2-pedai dilit ioi stalldilig work	400-03493	Junction cable (asm.)				

# When you place orders

Please note when placing orders, that the model name should be written as follows:

#### [Machine head]



• To order, please contact your nearest JUKI distributor.



**LBH-1790S** (Table stand is optionally available.)

### **Specifications**

Sewing speed	Max. 4,200sti/min, Normal 3,600sti/min					
Sewing speed	When the non-lubricated hook (optional) is used: 3,300sti/min					
Needle bar stroke	34.6mm					
Size of cloth cutting knife	6.4~31.8mm (1/4"~1-1/4")					
Bartacking width	Max. 5.0mm (with special-specification part: Max. 10mm*)					
Buttonhole length	Max. 41mm (optional: 70mm, 120mm) , LBH1795:120mm					
Precision of needle throwing mechanism	0.05mm					
Needle thread tension	Active tension (electronic thread tension control system)					
Number of stitches	Automatically computed from the size of the buttonhole and stitch pitch					
Needle (at the time of delivery)	DP×5 (#11J) #11J~#14J					
Hook	DP type, full-rotary hook					
TIOOK	Non-lubricated hook (optional)					
Lift of the work clamp	14mm (17mm when the reverse-rotation needle-up function is used)					
<b>Auto-lifter</b>	Provided as standard (stepping motor type)					
Needle throwing system	Stepping motor					
Cloth feeding system	Intermittent feed by stepping motor					
Cloth cutting knife system	By double-acting solenoid					
Number of standard patterns	30 patterns					
Number of patterns that can be input	Max. 99 patterns					
Bobbin thread winder	Built-in the machine head					
Machine head drive system	Compact AC servomotor (direct-drive system)					
Power requirement/ Power consumption	Single-phase 220V, 230V, 240V ⋅ 3-phase 200~240V/600VA					
Lubrication	Only the hook section needs a minute-quantity lubrication.  * No lubrication is required when the non-lubricated hook (optional) is used.					
Lubricating oil	Hook: JUKI New Defrix Oil No.1 (equivalent to ISO VG7)					
Total weight	112kg					

<sup>\* &</sup>quot;sti/min" stands for "Stitches per Minute"

- $\bigstar$  CompactFlash  $^{\!\scriptscriptstyle\mathsf{TM}}$  or CFA specification compatible media.
- ★ "CompactFlash™" is a registered trademark of SanDisk Corporation, U.S.A.
   ★ Other company names and product names/brand names are trademarks or registered trademarks of the respective companies.







#### JUKI CORPORATION HEAD OFFICE

**JUKI CORPORATION SEWING MACHINERY BUSINESS UNIT**  2-11-1, TSURUMAKI, TAMA-SHI, TOKYO 206-8551, JAPAN PHONE: (81) 42-357-2254 FAX: (81) 42-357-2274 http://www.juki.com

 $\boldsymbol{*}$  Specifications and appearance are subject to change without prior notice for improvement. \* Read the instruction manual before putting the machine into service to ensure safety.

\* This catalogue prints with environment-friendly soy ink on recycle paper.

<sup>\*</sup> The special-specification part is available on a special order. Contact our branch or office in your area.